Product Information



Mini Beast Backless Bench (1200mm/1800mm)

BS EN 1176 - Designed to British & European Standards

MATERIALS

Panels - Two Colour Deco High Density Polyethylene (HDPE)

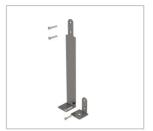
LumbeRock - Made from 100% recycled HDPE milk bottles with a

Bench Ends - Recycled moulded plastic with heavy texture finish

SUPPLY METHOD

Bench - Supplied Flat-Packed or Fully-Assembled (Extra Cost)





Surface Brackets (FURNSBRKTS) or In-ground Brackets (FURNGBRKTS) Sold Seperately.

 ${\it Choose Any 2\,Mini\,Beast\,End\,Panels\,to\,Complete\,Your\,Bench\,-\,Add\,the\,Appropriate\,Suffixes\,to\,the\,Code}$



Bee Bench End - BEE



Caterpillar Bench End - CTR

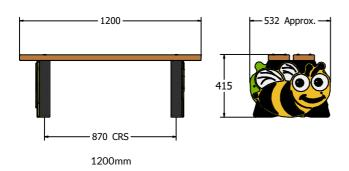


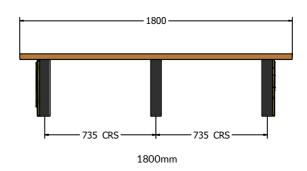
Snail Bench End - SNL



Ladybug Bench End - LDY

DIMENSIONS





TECHNICAL

Mini Beast Backless Bench - 1200mm

Age Range: 3+ Years

Largest Part: Bench Plank - 140 x 38 x 1200mm Heaviest Part: Bench Leg - 6.2kg Approx.

Total Weight: 25kg Approx.
Surfacing: N/A

Mini Beast Backless Bench - 1800mm

Age Range: 3+ Years

Largest Part: Bench Plank - 140 x 38 x 1800mm Heaviest Part: Bench Plank - 9kg Approx.

Total Weight: 35kg Approx.

Surfacing: N/A

IMPORTANT: you must specify the colour option you require at the time of order if it is different from the colour listed/shown above, requirements are subject to availability at the time of order if it is different from the colour listed above. The properties of the colour option option option of the colour option option